

Broker Portal

Activating Your Account

1. Activation Email

When first registered on the Broker Portal, you will receive an email requesting Activation of your account

Click the hyperlink to Activate your Portal account and set your password.

The Activation email is valid for 10 days only.

Please contact us if this has expired.

2. Set Your Password

When the 'activate your account' screen launches, enter the Password you wish to set for the Portal, then re-enter the Password to confirm. Click **Submit**.

Note: Passwords are case sensitive only

3. Enter log-in details

Upon confirmation of setting your password, the login screen will display.

Log in with your username (located in your Activation email) and new password.

You can also reach the login screen via https://portal.pacificindemnity.com.au, or www.pacificindemnity.com.au and click the 'get a quote' button

Forgot Password?

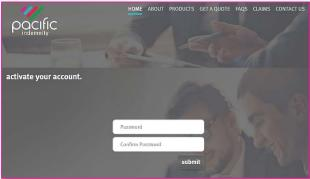
1. Click 'Forgot Password?'

Enter your first name, last name and email address. Click the '**submit**'. You will receive a confirmation message on screen.

2. Activation Email

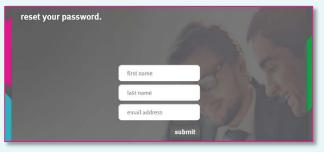
You will receive an activation email to reset your password. Please follow the 'Activating Your Account' steps above.









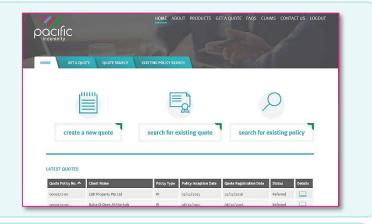




The Portal Home screen

This is the Home screen. You can:

- Create a new quote
- Search existing Quotes
- Search existing Policies
- See a list of Latest Quotes



Create a New Quote

- All the proposal information is captured in the one screen
- A floating Quote Summary 'floats' with you on screen as you enter the data, showing the premium as you input the data
- There are over 400 Professional Services listed, of which approx. 250 will auto-rate

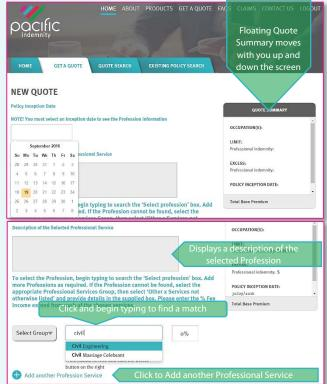
Information Collected

Policy Inception Date

Click to open the calendar to select the dates

It is important to have this updated to the correct date at the time of binding cover

create a new quote search for existing quote search HOME ABOUT PRODUCTS GET A QUOTE FAGS CLAIMS CONTACT US LOG PUT



Find a Professional Service

Begin typing to find a match & enter the applicable percentages

Click to Add more Professional Services

If you would prefer to search within a group of related Professions, you can search the 'Select Group' to refine your search results

Editable Professional Services Covered

You may amend the default description of the Professional Services Covered.

Hover your mouse near the field to show the 'Edit' button, click 'Edit', make your changes & click 'Save'

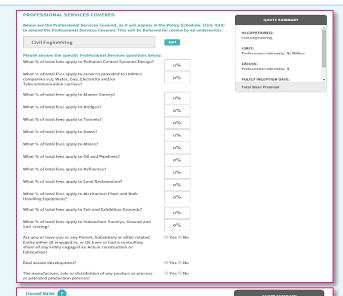
This will Refer to an Underwriter for review and approval



Addendum Questions (if applicable)

Specific questions will appear that are applicable to the selected professions

The example shown is for Engineering and Construction professions



Insured Name

Please enter your client's full Legal Name here. If additional or trading names exist, you have opportunity prior to binding cover

Gross Professional Fees

Enter the fees earned for the last 12 months or an estimate if operating for less than 12 months

Fee Income by State/Territory

Collected for stamp duty purposes. Tick if your client is exempt and supply supporting exemption certificate

Civil Project Management Pty Ltd What are your gross professional fees in the last 12 months? \$450,000.00 Please provide a % breakdown of fee income by state and/or territory. STATE/TERRITORY PERCENTAGE SD EXEMPT? ACT 0% NSW 0% NSW 0% OVS 0% Click to notify exemption and please attach a stamp duty exemption certificate noting insurance contracts to receive attach a stamp buty exempt doc in UPMa UAT.docx × VIC 0% VIC 0% Total 100%

Professional Indemnity Limit

Slide the ball along the line to adjust the limit

Professional Indemnity Excess

Slide the ball to adjust the excess. A **higher** than standard will attract a discount A **lower** excess will Refer

Broker Commission

Adjusting the commission will vary the premium

Public (Broadform) Liability cover

Applicable questions will only appear if answered Yes

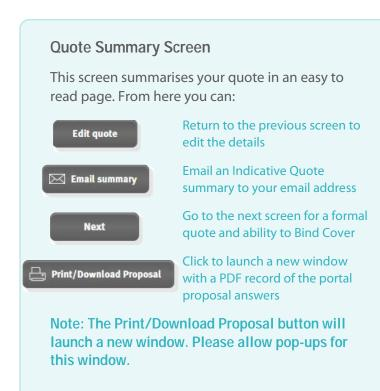
- Number of Staff
- Office Locations
- Public Liability Limit

Claims and Circumstances

Click Review your quote to proceed to the Quote

Summary screen

What do you need your Professional indemnity limit to be? (Slide the PI limit)	the ball along the line to adjust	QUOTE SU	MMARY
1000000			^
PI Excess (Slide the ball along the line to adjust the Excess, A high discount)		OCCUPATION(S): Civil Engineering Project Management (C Projects)	onstruction
excess – a h	adjust the nigher excess	LIMIT: Professional indemnity	: \$1 Million
Broker Commission (Slide the ball along the Nee to adjust the Com the premium)	t a discount mission. A lower rate will reduce	EXCESS: Professional indemnity	: \$2500 -
20%		Total Base Premium	\$2,949.00
Claims and Circumstances			
During the past 5 years: Have any claims been made, losses suffered, or negligence alleged against any entity or individual to be insured by this insurance; or have any circumstances which may give rise to a claim against or loss suffered by any of these been notified to insurers?	⊚ Yes © No		
During the past 5 years: Are there any circumstances not already notified to the insurers which may give rise to a claim against or loss suffered by any entity or individual to be insured by this insurance?	⊕ Yes ⊕ No		
During the past 5 years: Are there any claims against previous practices which may give rise to a claim against or loss suffered by any entity or individual to be insured by this insurance?	● Yes ● No		
During the past 5 years: Has any principal or staff member ever been subject to disciplinary proceedings for professional misconduct?	○ Yes ○ No		
During the past 5 years: Has an insurer ever declined a proposal from your client, declined to renew, cancelled a policy or imposed special terms?	⊚ Yes ◎ No		
Exit without saving			teview your quote





Portal Proposal Form

This is a record of the answers entered in the Portal proposal page that can be printed and/or saved.

The Address details will appear following entry in the **Quote**& Bind screen, where this information is collected

A declaration statement has been provided for you to gain your client's sign-off on the information provided

You are **not** required to send this completed form to Pacific Indemnity



Quote & Bind Screen

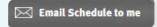
Complete your client's details, including any trading or additional names

Mandatory fields*:

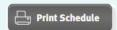
Legal name of Insured (pre-filled from previous screens)

Address

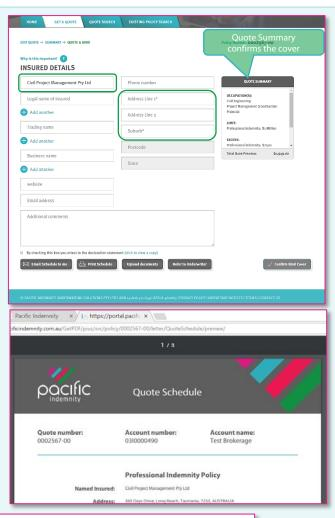
Begin typing the suburb and select from the list to populate the Postcode and State fields



Email the quote to your Inbox



Click to launch the quote in a new window



By checking this box you attest to the declaration statement (click to view a copy)



The **Confirm Bind Cover** button becomes active when you have read and ticked the box to confirm you agree to the **Declaration Statement**

A confirmation window pops-up to confirm the cover is bound and an email containing the policy documents has been sent to your email address.

CONVERT TO POLICY SUCCESSFUL Thank you for binding cover. Please accept this as confirmation of cover with effect o9-12-2015. Your email containing the applicable policy documents has been sent. Please contact Pacific Indemnity underwriting@pacificindemnity.com.au if you do not receive the email.

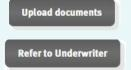
Refer to Underwriter

If you would like to Refer your quote to an underwriter to review the automatically generated terms, or have additional information

e.g. a CV/Resume, company profile, contract details etc, you can utilise the function available in the **Quote & Bind** screen



Enter **Additional comments** in the box provided with the message or information you would like the Underwriter to consider



Click to Upload any supporting documents, e.g. CV/Resume, Company Profile, Contract Details, Existing Insurer's schedule, Completed Proposal form, etc

Click to Refer the risk to an Underwriter for review



When a quote requires referral to an underwriter, the following **Referral Details** screen will display

Complete the Insured's details, including any trading or additional names



Legal name of Insured

Pre-filled from previous screens

Address

Additional Comments

Provide any details that may assist with assessment of the Referral Return to the previous screen to edit

Click to Upload Documents that could assist with assessment of the

E.g. CV/Resume, Company Profile, Claim details, Risk Management procedures, completed proposal form, expiring schedule/details etc

Submit Referral Details

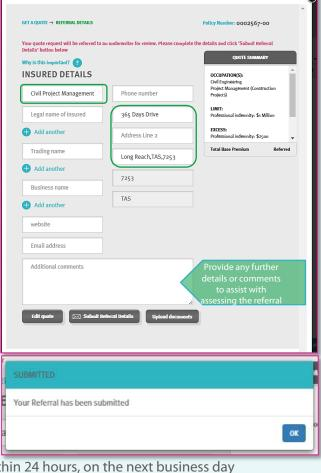
Click to submit the Referral for review

You will receive the following confirmation that your Referral has been successfully submitted.

the details

An underwriter will assess and provide a response within 24 hours, on the next business day

Your submission will have a 'Referred' status



Approved Quotes

When a Referred quote has been approved and quoted, the Status of quote will change to 'Quoted'. The underwriter may also issue the quote to you via email.



To view the Quote Summary you have two options.

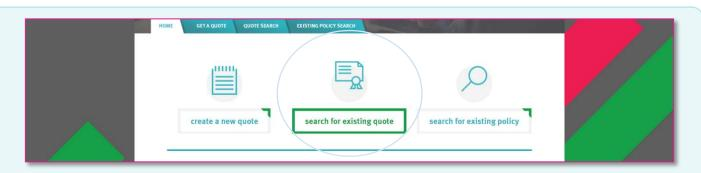
GET A QUOTE - SUMMARY - QUOTE & BIND

Review your quote

Click **SUMMARY** at the top left of the proposal screen

OR

Scroll to the bottom of the page and click **Review your quote** button



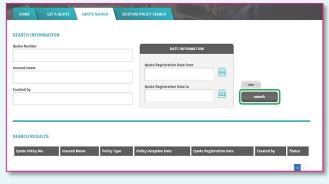
Search for existing quote

Search Parameters include:

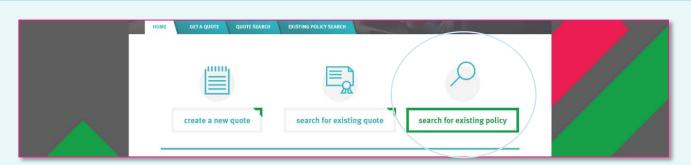
- Ouote number
- Insured Name
- Created by = the broker who created the quote
- Quote Registration Date from and to

OR leave blank to see all

Click search



SEARCH RESULTS	5					
Quote Policy No.	Insured Name	Policy Type	Policy Inception Date	Quote Registration Date	Created by	Status
0000607-00	Plan about Town	PI/PL	11/02/2016	11/02/2016	Test Brokerage	Quoted
0000513-00	ElectMech Engineering Pty Ltd	PI/PL	01/02/2016	01/02/2016	Test Brokerage	Quoted
0000442-00	OH&S Guru	PI/PL	21/01/2016	19/01/2016	Test Brokerage	Quoted
0000407-00	People's Welfare Association Inc	PI/PL	01/02/2016	15/01/2016	Test Brokerage	Expired Quote
0000404-00	Test Insured Pty Ltd	PI/PL	14/01/2016	14/01/2016	Test Brokerage	Quoted
	****	line Anna	Montana.	Marc Francisco	-0-	



Search for existing policy

Use this to search for Active (bound) Policies

Search Parameters include:

- Quote number
- Insured Name
- Created by = the broker who created the quote
- Inception Date from and to

OR leave blank to see all

Click search

Policy Number	DATE INFORMATION	
insured name	Inception Date from	
Created by	Inception Date to	
SEARCH RESULTS		